Guide on how to pay foreign worker levy using PayNow QR in Check & Pay Levy

View the steps to pay foreign worker levy using PayNow for:

- DBS/POSB Bank customers
- UOB customers
- OCBC Bank customers

Important Note:

Please scan the QR code to make payment and <u>do not</u> make direct transfer to the UEN (i.e., T08GA0019CCPL) you see in the screenshot. We are unable to update the payment promptly if you make direct transfer to the UEN. This will result in late payment penalty charges and possibly revocation of the work passes for levy default.

If you are unable to scan the PayNow QR code, please contact us <u>here</u> and we will advise you on alternative payment methods.

For DBS/POSB Bank customers

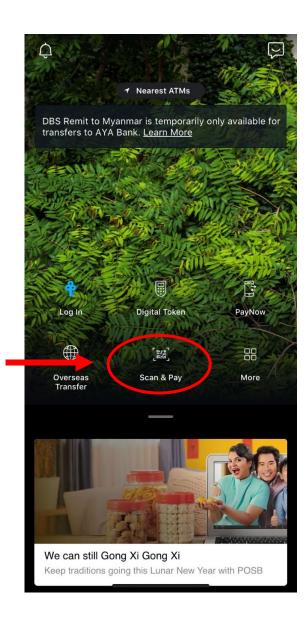
Step 1. Log in to Check & Pay Levy at <u>www.mom.gov.sg/checkpaylevy</u>. Select "Generate PayNow QR code".

MINISTRY OF	Singapore Governmen Integrity • Service • Excellence
lome Hire a helper or nanny Y Check and pay levy Act on behalf	🛓 Account 🗠
646B	
Account summary Levy bills Adjustments Payments	⊖ Print
You have no levy bills since September 2022 Total outstanding amount	\$0.00
Proceed to pay:	
PayNow Note: The amount you can pay is subject to the daily limit set by your bank. Find out how to <u>pay via PayNow</u> .	Generate PayNow QR code

Step 2. A QR code will be generated. If you are viewing this QR code from the same mobile device, you would first need to select "Save QR code" to import the image into your device's photo album.

MINISTRY OF	Singapore Gove	Excellence
Home Manage my Helpers Apply for a Helper or Nanny Check and Pay Levy	💄 My account 🔨	Sign out
Payment		
Total outstanding amount	\$100.00	
To pay using the PayNow QR, follow these steps:		
 Open your internet banking payment app with the PayNow function. Select the "SCAN & PAY" option and scan the QR code below. Check the details and submit your request. 		
SG QR MINISTRY OF MANPOWER		
EXAMPLE		
PAY NOW		
Save QR code If you have paid successfully using PayNow, it will be reflected in Check and Pay You can also check your mobile banking app to confirm the status of the payme		
	Return to Account Summa	ary.

Step 3. Open and log in to your mobile banking app with the PayNow function. Select the "Scan & Pay" option.



Step 4. Scan the QR code generated on Check & Pay Levy (as shown in <u>Step 2</u>).

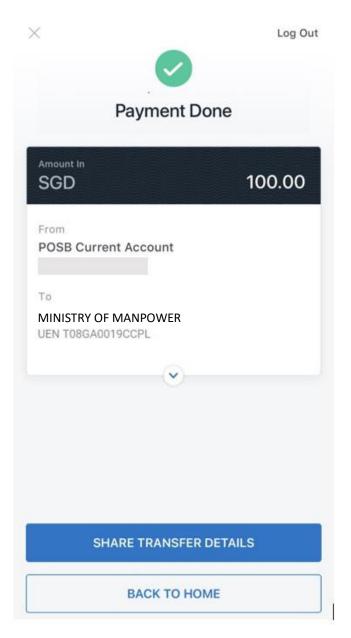
If you are using the same mobile device to scan the QR code, you would need to select "Photo Library" to import the QR code from your device's photo album first. In your photo album, select the QR code you previously saved in Step 2.



Step 5. Check the details of the fund transfer. Make sure you see "Ministry of Manpower" as the registered payee before submitting your request.

11:30	👸 🕸 🛇 🤶 🖁 nil 71%	11:30	ŭ∎≎ Ģ≣ "
← Scan & Pay		\leftarrow Review Transfe	r.
POSB Passbook S	avings Account	Amount in	100.0
MINISTRY OF MAN		From	
		POSB Passbook Savin	gs Account
Amount in SGD	100.00	To MINISTRY OF MANPO	WFR
Authorised	SGD 1,000.00	UEN T08GA0019CCPL	
Remaining	SGD 1,000.00	UEN/Bill Reference No. QCFW202304111091	3268
UEN/Bill Reference No. QCFW2023041110918P68	3		
What's UEN/Bill Reference No	2		
By tapping "Pay Now", you ag and Conditions.	ree to be bound by the <u>Terms</u>		

Step 6. If you have successfully paid using PayNow, you can immediately see the transaction on your mobile banking app. The payment details will be reflected in Check and Pay Levy in 3 working days.



For UOB customers

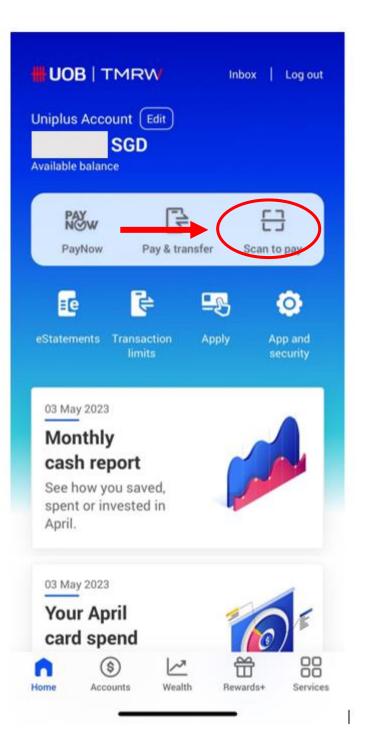
Step 1. Log in to Check & Pay Levy at <u>www.mom.gov.sg/checkpaylevy</u>. Select "Generate PayNow QR code".

MINISTRY OF	Singapore Government Integrity • Service • Excellence
Home Hire a helper or nanny \checkmark Check and pay levy Act on behalf	Account ~
Standi (646B	
Account summary Levy bills Adjustments Payments	⊖ Print
You have no levy bills since September 2022	
Total outstanding amount	\$0.00
Proceed to pay:	
PayNow Note: The amount you can pay is subject to the daily limit set by your bank. Find out how to <u>pay via PayNow</u> .	Generate PayNow QR code

Step 2. A QR code will be generated. If you are viewing this QR code from the same mobile device, you would first need to select "Save QR code" to import the image into your device's photo album.

MINISTRY OF MANPOWER			Singapore Gove	Exceller
ome Manage my Helpers	Apply for a Helper or Nanny	Check and Pay Levy	💄 My account 🗡	Sign c
'ayment				
Total outstanding	; amount		\$100.00	
To pay using the PayNor	w QR, follow these steps:			
1. Open your internet 2. Select the "SCAN &	banking payment app with the Pay PAY" option and scan the QR code d submit your request.			
	SG QR MINISTRY O	F MANPOWER		
	EXA	TO PAY		
	PAY			
	uccessfully using PayNow, it will be k your mobile banking app to confi			
			Return to Account Summ	<u>ary</u>

Step 3. Open and log in to your mobile banking app **(UOB TMRW)** with the PayNow function. Select the "QR Pay" option.



Step 4. Scan the QR code generated on Check & Pay Levy (as shown in <u>Step 2</u>).

If you are using the same mobile device to scan the QR code, you would need to choose "Select from Device" to import the QR code from your device's photo album first. In your photo album, select the QR code you previously saved in Step 2.



Step 5. Check the details of the fund transfer. Make sure you see "Ministry of Manpower" as the registered payee before submitting your request.

Scan to pay	Review and confirm
TO MINISTRY OF MANPOWER TO8GA0019CCPL	60.00 SGD
Reference no. (optional) QCFW2023041110918P68	To MINISTRY OF MANPOWER TO8GA0019CCPL
Amount (SGD)	From Uniplus Account
60.00	Change account
	Reference no. (optional) QCFW2023041110918P68



Step 6. If you have paid successfully using PayNow, you can immediately see the transaction on your mobile banking app. The payment details will be reflected in Check and Pay Levy in 3 working days.

128128444		61111
	60.00 SGD	
	(18 Mar 2021 12:51	
	To MINISTRY OF MANPOWER T08GA0019CCPL	
\$	From One Account	

Scan New QR	Share
Don	e

For OCBC Bank customers

Step 1. Log in to Check & Pay Levy at <u>www.mom.gov.sg/checkpaylevy</u>. Select "Generate PayNow QR code".

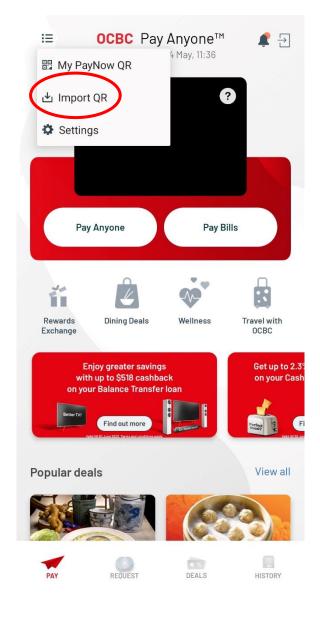
MINISTRY OF MANPOWER	Singapore Governmen
ome Hire a helper or nanny \checkmark Check and pay levy Act on behalf	💄 Account প
646B	
Account summary Levy bills Adjustments Payments	⊖Print
You have no levy bills since September 2022	
Total outstanding amount	\$0.00
Proceed to pay:	
PayNow	Generate PayNow QR code
Note: The amount you can pay is subject to the daily limit set by your bank. Find out how to <u>pay via PayNow</u> .	

Step 2. A QR code will be generated. If you are viewing this QR code from the same mobile device, you would first need to select "Save QR code" to import the image into your device's photo album.

MINISTRY OF	Singapore Gove	Exceller
ome Manage my Helpers Apply for a Helper or Nanny Check and Pay Levy	💄 My account 🗠	Sign o
ayment		
Total outstanding amount	\$100.00	
To pay using the PayNow QR, follow these steps:		
 Open your internet banking payment app with the PayNow function. Select the "SCAN & PAY" option and scan the QR code below. Check the details and submit your request. 		
SGQR		
EXAN		
SCAN TO PAY		
Save QR code		
If you have paid successfully using PayNow, it will be reflected in Check and Pa You can also check your mobile banking app to confirm the status of the payme		
	Return to Account Summa	ary

Step 3. Open your mobile banking app **(OCBC Pay Anyone)** with the PayNow function. Scan the QR code generated on Check & Pay Levy (as shown in <u>Step 2</u>).

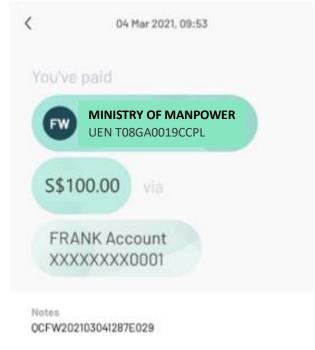
If you are using the same mobile device to scan the QR code, you would need to select "import QR" to retrieve the QR code from your device's photo album first. In your photo album, select the QR code you previously saved in Step 2.



Step 4. Check the details of the fund transfer. Make sure you see "Ministry of Manpower" as the registered payee before submitting your request.

11:39		ँ 🕸 ्रि 🖁 ना। 69%
<	You are paying	
UE	NISTRY OF MANPOWER N: TO8GA0019CCPL	>
	ence no. QCFW202304111	
	100.00	
1	Remaining Daily Limit: S\$3,000	0.00
1	2	3
4	5	6
7	8	9
00	0	$\langle \times \rangle$
360 Account XXX-XXXXXX-001 Change Account		\rightarrow
<		Ξ

Step 5. If you have successfully paid using PayNow, you can immediately see the transaction on your mobile banking app. The payment details will be reflected in Check and Pay Levy in 3 working days.



Transaction Ref No. 2021030404089162